Photoelectrics WWW.Data Sheet 4U.com Through-beam Type ET 1820 DC, Nickel-plated Brass Housing





- Range: 20 m
- Adjustable sensitivity
- Modulated infrared light
- Make and break switching functions, NPN, PNP (200 mA)
- LED-indication for power supply ON (emitter) and target detected (receiver)
- Supply voltage: 10 to 40 VDC
- Heavy duty M18 metal housing, IP 67
- · Cable and plug versions



Product Description

The ET1820 is a family of general purpose through-beam sensors in an industrial standard M18 nickel-plated brass housing for heavy duty applications. They are useful for simple applications where a basic sensor provide adequate

sensing performance. The sensors are easy to adjust with a 270° single turn potentiometer. The output is a 4-wire complementary (NO and NC) circuit with NPN (current sinking) or PNP (current sourcing) open collector transistor output.

Ordering Key	ET 18 20 NPA S-1
Type — Housing diameter — Range —	
Output type ————————————————————————————————————	
Connection type	

Type Selection

Housing diameter	Rated operating dist. (S _n)	Connection	Ordering no. Receiver/NPN Make & break switching	Ordering no. Receiver/PNP Make & break switching	Ordering no. Emitter
M18	20 m	Cable	ET 1820 NPAS	ET 1820 PPAS	ET 1820
M18	20 m	Plug	ET 1820 NPAS-1	ET 1820 PPAS-1	ET 1820-1

Note: Please order emitter and receiver separately.

Specifications Emitter

10 to 40 VDC (ripple included)
≤ 10%
≤ 20 mA
Reverse polarity, short-circuits, transients
GaAlAs LED, 880 nm Infrared, modulated
± 2°
LED, green

Specifications Receiver

Rated operating dist. (S _n)	Up to 10 m
Sensitivity	270° single turn pot. meter
Temperature drift	0.6%/°C
Hysteresis (H) (Differential travel)	3 to 20%
Rated operational volt. (U _B)	10 to 40 VDC (ripple included)
Ripple (U _{rpp})	Max. 10%
No-load supply current (I _o)	Max. 12 mA (typ. 8 mA)
Min. operational current (I _e)	0.5 mA
OFF-state current (I _r)	Max. 100 μA (typ. 0)
Output current Continuous (I _e) Short-time (I)	Max. 200 mA 200 mA Max. load capacity 100 nF
Voltage drop (U _d)	Max. 2.5 VDC
Protection	Reverse polarity, short-circuit, transients
Optical angle Ambient light	± 2° Max. 5,000 lux
Operating frequency (f)	Typ. 170 Hz
Response time OFF-ON (t_{ON}) ON-OFF (t_{OFF})	Typ. 1.6 ms Typ. 4.2 ms



General Specifications

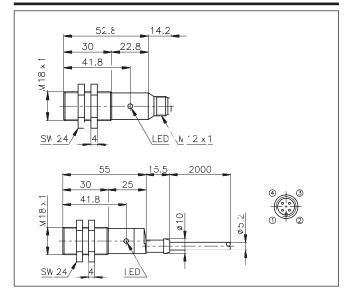
Power ON delay (t _v)	70 ms
Indication	Light and dark (Complementary switch)
Output ON	LED, yellow
Environment	
Overvoltage category Pollution degree Degree of protection	III (IEC 60664/664A; 60947-1) 3 (IEC 60664/664A; 60947-1) IP 67 (IEC 60529; 60947-1)
Temperature	
Operating	-20° to +60°C (-4° to +140°F)
Storage	-30° to +70°C (-22° to +158°F)
Vibration	10 to 150 Hz, 0.5 mm/7.5 g (IEC 60068-2-6)
Shock	2 x 1 m & 100 x0.5 m (IEC 60068-2-32)
Dielectric voltage	500 VAC (IEC 60364-4-41)

Housing material Body Front Cable end Nuts	Nickel plated brass PC, black Polyester, black Nickel plated brass
Connection	
Cable	Grey, 2 m oilproof, PVC,
Receiver Ermitter	4 x 0.34 mm ² , ø 5.2 mm 2 x 0.5 mm ² , ø 5.2 mm
Plug	M12 x 1
Cables for plug (M1)	CON.1Aseries
Weight	
Cable version	137 g
Plug version	54 g
Approvals	UL, CSA
CE-marking	Yes

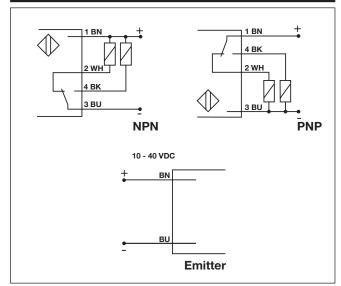
Operation Diagram

Power supply					
Object present, light beam interrupted		1			1
Output ON: Break switching (NC)		1		⊦Tv⊣	l
Make switching (NO)	⊦Tv⊣		1		

Dimensions

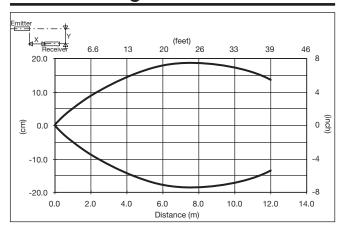


Wiring Diagrams





Detection Diagram



Delivery Contents

- Photoelectric switch: ET 1820
- 2 nuts
- Packaging: Plastic bag

Accessories

- MB18A
- Connector type CON.1A../CON.14NF.. series
- APA18-RAR
- APA18-AR

For further information refer to "Accessories".

Installation Hints

